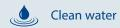
JCR1









NEW

TECHNICAL CHARACTERISTICS

- ► New self-priming electric water pumps
- ► Original design by Pedrollo
- ▶ Quieter
- ► Better hydraulic characteristics
- ► Better priming performances
- ► Reduced energy consumption
- ▶ Pump body in stainless steel AISI 304
- ► Impeller in stainless steel AISI 304

INSTALLATION AND USE

Suitable for use with clean water and liquids that are not chemically aggressive towards the materials from which the pump is made. The self-priming **JCR** pumps are designed to pump water even in cases where air is present. As a result of their reliability and the fact that they are easy to use, they are recommended for use in domestic applications such as the distribution of water in combination with small or medium sized pressure sets, and for the irrigation of gardens and allotments, etc.

APPLICATION LIMITS

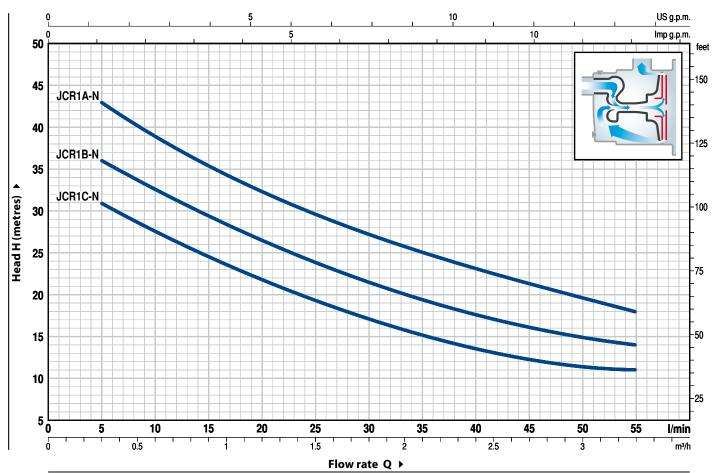
- Manometric suction lift up to 9 m (HS)
- Liquid temperature between -10 °C and +40 °C
- Ambient temperature up to +40 °C
- Max. working pressure 6 bar
- Continuous service **S1**

PATENTS

• European Patent n° 1 510 696

CHARACTERISTIC CURVES AND PERFORMANCE DATA





MODEL		PO	OWER m³/h		0	0.3	0.6	1.2	1.5	1.8	2.4	2.7	3.0	3.3
Single-phase	Three-phase	kW	HP	Q I/min	0	5	10	20	25	30	40	45	50	55
JCRm 1C-N	_	0.37	0.50	H metres	35	31	27.5	22	19.5	17	14.5	13	11.5	11
JCRm 1B-N	JCR 1B-N	0.50	0.70		41	36	33	26.5	23.5	21.5	17.5	16	15	14
JCRm 1A-N	JCR 1A-N	0.60	0.85		48	43	39	32	29.5	27.5	23	21.5	19.5	18





DOC	COMPONIENT		~
PUS.	COMPONENT	CONSTRUCTION CHARACTERISTIC	3

1	PUMP BODY	Stainless steel AISI 30	Stainless steel AISI 304, complete with threaded ports in compliance with ISO 228/1										
2	BODY BACKPLATE	Stainless steel AISI 30	Stainless steel AISI 304										
3	NOZZLE ASSEMBLY	Noryl FE1520PW	Noryl FE1520PW										
4	IMPELLER	Stainless steel AISI 30	Stainless steel AISI 304										
5	MOTOR SHAFT	Stainless steel EN 10	Stainless steel EN 10088-3 - 1.4104										
6	MECHANICAL SEAL	Seal Model	Shaft Diameter	Stationary ring	Materials Rotational ring	Elastomer							
		AR-12	Ø 12 mm	Ceramic	Graphite	NBR							
7	BEARINGS	6201 ZZ / 6201 ZZ											
8	CAPACITOR	Pump Single-phase	Capacitance (230 V or 240 V)	(110 V)									
		JCRm 1C-N	10 μF 450 VL	25 μF 2	50 VL								
		JCRm 1B-N	JCRm 1B-N 10 μF 450 VL		25 μF 250 VL								
		JCRm 1A-N	14 μF 450 VL	25 μF 2	50 VL								

9 ELECTRIC MOTOR

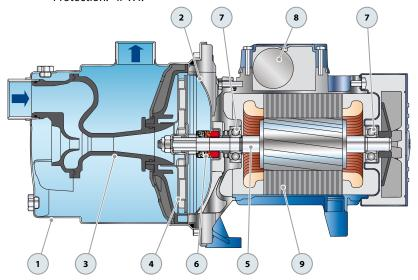
JCRm: single-phase 230 V - 50 Hz with thermal overload protector built-in to the winding.

JCR: three-phase 230/400 V - 50 Hz.

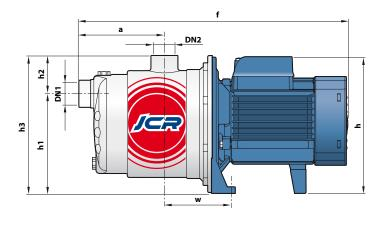
■ Pumps fitted with the three-phase motor option offer IE2 (IEC 60034-30) class high performance.

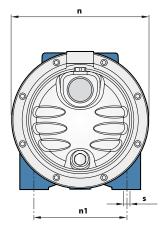
■ Stator and rotor are made out of magnetic sheet with low iron loss.

Insulation: F class.Protection: IP X4.



DIMENSIONS





MODEL		PORTS		DIMENSIONS mm										
Single-phase	Three-phase	DN1	DN2	a	f	h	h1	h2	h3	n	n1	w	s	
JCRm 1C-N	_	1″		113	357	182	132	51	183	182	120	87	9	
JCRm 1B-N	JCR 1B-N		1"											
JCRm 1A-N	JCR 1A-N													

